
Unity Simple and striking: that's Unity. This clean, modern design is the UK's most economical, well designed flush cubicle range. Whatever the environment, Unity's 'floating' flush front always makes a big impact.





Unity



01 Slimline profile headrail in satin neadrai in satin anodised aluminium finish. 3 part fixing system allowing cubicles to finish only 20mm below ceiling basisht height.

02 Pedestals are fitted to partitions to give the range its floating appearance.

03 Standard fittings.

04 Black effect fittings.

05 Brass effect fittings.

06 Bronze effect fittings.

Main image Unity ColourCoat cubicles in Orange (RAL2008) with Solid Surface H2 profile vanity.

See p24-25 for Unity technical specifications.



See why Unity is our most popular cubicle by watching our dedicated video on our YouTube channel.









Unity

01		
Purple	Red	
RAL4006	RAL3000	
Orange	Yellow	ColourCoat ColourCoat is our vibrant range of contemporary spray painted colours. Doors and pilasters are
RAL2008	RAL1023	sprayed with a coat of primer and finished with
Green	Blue	20% gloss pigmented lacquer.
		ColourCoat High Gloss ColourCoat High Gloss is our highly reflective, spray painted colour finish. Doors and
Pantone 382	RAL5023	pilasters are sprayed with a coat of primer
White	Light Grey	and finished with 80% gloss pigmented lacquer.
RAL9003	RAL7035	01 Pedestals are fitted to partitions to give the range its floating appearance.
	14.27000	
Mid Grey	Dark Grey	Main image Unity ColourCoat cubicles in Purple (RAL4006) with Solid Surface H3 profile vanity.
RAL7015	RAL7026	See p24-25 for Unity technical specifications.

ColourCoat is our vibrant range of contemporary spray painted colours. Doors and pilasters are sprayed with a coat of primer and finished with 20% gloss pigmented lacquer. ColourCoat High Gloss is our highly reflective, spray painted colour finish. Doors and pilasters are sprayed with a coat of primer and finished with 80% gloss pigmented lacquer.		3	
01 Pedestals are fitted to partitions to give the range its floating appearance. Main image Unity ColourCoat cubicles in Purple (RAL4006) with Solid Surface H3 profile vanity. See p24-25 for Unity technical specifications.			



2

Key features

Minimal look with clean lines Flush fronted with a floating appearance Satin anodised aluminium and stainless steel fittings Full height and increased privacy options available Choose from 34 standard laminate colours or 10 RAL finishes for ultimate design flexibility

Optional choice of black, brass or bronze effect cubicle hardware for ultimate design flexibility

Case Study Capital One Head Office

Capital One recently turned their attention to breathing new life into their washrooms to give their staff the very best facilities throughout their office.

Capital One's previous washrooms were dated and in need of a complete overhaul. We were pleased to work alongside Nottinghambased contractors Rotunda Construction to bring Capital One's employees new stylish, modern and easy to maintain washrooms.

Our Unity toilet cubicles were specified in all six of the new washroom areas at Capital One. With setback satin anodised aluminium pedestals fixed to the partitions, Unity has a floating appearance which makes a huge impact in these modern washrooms.

The cubicles were specified in Solid Grade Laminate (SGL) which is an impact and scratch resistant material so will withstand heavy usage in Capital One's busy office. SGL is impervious to water, meaning the cubicles can be regularly cleaned, so that excellent hygiene standards are maintained.

Capital One had a choice of 34 laminate finishes for their Unity toilet cubicles, and opted for our luxurious wood effect 'Dark Walnut' laminate, which complemented the décor of the rest of the rooms.


The minimally designed, flush-fronted cubicles feature sleek satin anodised aluminium flip indicator bolts, faceplates and internal mortice locks, which complement the contemporary design of the cubicles. The indicator bolts offer a cleverly designed emergency release mechanism, so access to locked cubicles can be gained without causing damage to the lock or having to remove the door in the event of an emergency.

Read the full case study at www.venesta.co.uk

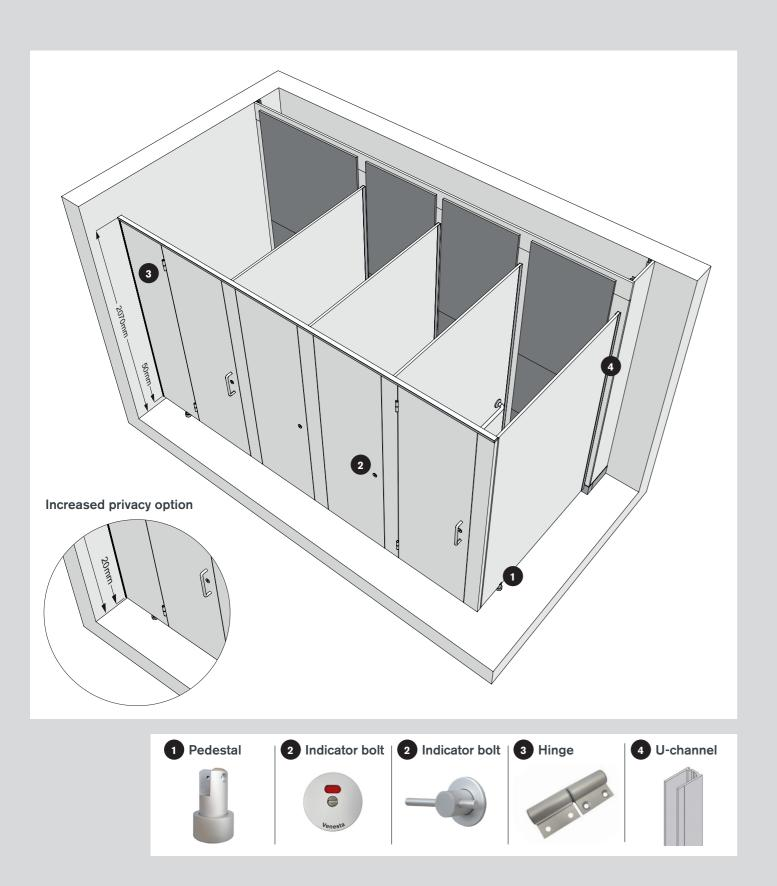








Technical Specifying Unity



Dimensions

Unity Overall height

HPI

SGL

HPL SGL ColourCoat High Gloss

2070mm 2065mm 2070mm 2070mm

2084mm

Maximum depth ColourCoat High Gloss

1921mm 2084mm 2084mm

Floor clearance 50mm

Minimum ceiling clearance 20mm

Unity Full Height Maximum height HPI SGL ColourCoat

High Gloss

ColourCoat

High Gloss

HPL

SGL

50mm

20mm

HPL

SGL

HPL

SGL

HPL SGL

Maximum depth

Floor clearance

Overall height

ColourCoat

High Gloss

ColourCoat

High Gloss

ColourCoat

High Gloss

Maximum height

Maximum depth

Minimum ceiling clearance

Unity Full Height Privacy

2840mm 2823mm 2840mm 2840mm

2084mm 1921mm

2084mm

2084mm

2040mm

2035mm 2040mm

2040mm

2810mm

2793mm

2810mm

2810mm

2035mm

1921mm

2035mm

2035mm

Panels have an MDF core. Doors and pilasters are sprayed with a coat of primer and finished with 20% gloss pigmented lacquer. Doors and pilasters are 35mm nominal thickness, partitions are 18mm nominal thickness.

ColourCoat High Gloss

Panels have an MDF core. Doors and pilasters are sprayed with a coat of primer and finished with 80% gloss pigmented lacquer. Doors and pilasters are 35mm nominal thickness, partitions are 18mm nominal thickness.

Floor clearance

20mm (cubicle standard height will drop by 30mm and partitions will sit on privacy skirting with end cap)

Minimum ceiling clearance 20mm

Performance

Available in four material options, Unity is suitable for every type of wet or dry environment, allowing you to specify the most appropriate option to meet the site requirements and your budget.

HPL

For more heavily used washrooms, panels are heat, scratch, impact and cigarette burn resistant. Moisture-resistant chipboard faced with high pressure laminate. Edges lipped with ABS. Doors and pilasters are 35mm nominal thickness with an MDF core, partitions are 19mm nominal thickness.

SGL

Solid grade laminate is extremely resistant to impact and all surfaces are impervious to water. Panels are 13mm nominal thickness with polished black radiused edges.

ColourCoat

Detailing

Panels and doors

Available in HPL, SGL, ColourCoat and ColourCoat High Gloss.

Colour finish

HPL and SGL 34 colours from the standard range. ColourCoat and ColourCoat High Gloss 10 colours. Cubicle hardware Satin anodised aluminium and stainless steel. Optional choice of black, brass or bronze effect coatings.

Edge treatment

HPL Matching ABS lipping. SGL Polished black radiused edge. ColourCoat Edges sprayed with a coat of primer and finished with 20% gloss pigmented lacquer. ColourCoat High Gloss Edges are sprayed with a coat of primer and finished with 80% gloss pigmented lacquer.

Headrail

Slimline aluminium profile headrail in satin anodised finish. 3 part fixing system which allows cubicles to finish only 20mm below ceiling height.

Cubicle hardware

Indicator bolt Satin anodised aluminium flip indicator bolt with emergency release facility and faceplate. 35mm doors have an internal mortice lock. All with concealed fixings. Hinge

Satin anodised aluminium modular rise and fall butt hinge, set to fall open or closed. Pedestal

50mm FC: Adjustable satin anodised aluminium pedestal with a \pm 5mm tolerance

20mm FC: In-line stainless steel pedestal with a tolerance 5mm. Satin anodised aluminium partition skirting.

Fixings Partition to wall: Satin anodised aluminium U-channel.

Pilaster to partition: Satin anodised aluminium U-channel.

Pilaster to wall: Satin anodised aluminium L-angle 13mm (SGL), E-channel 36mm (HPL, CC and CCHG).

Accessories

Coat hooks and toilet roll holders available.